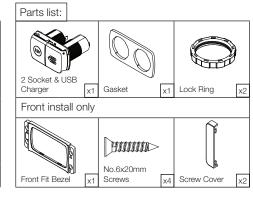
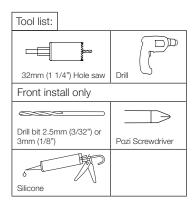
Installation Instructions

FLIP PRO MAX-DUAL USB-C & 12V POWER SOCKET (SC-MULTI-F1)

Technical information: USB Charger 12V Socket 12/24V System 10-32V DC 12V System 10-15V DC Input voltage Input 10 A current Max (12V System) (24V System) 5V-3A. 9V-3A, 12V-3A. Output Type 12V-10A 9V-3A 12V-3A MAX 20V-3A MAX Standby < 0.1W



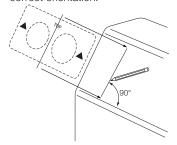


For latest tech info visit: www.scanstrut.com/USB

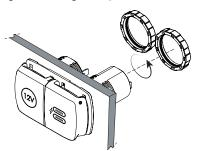


READ IMPORTANT SAFETY INFORMATION BEFORE INSTALLING.

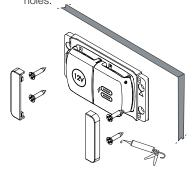
Draw a centre line to align template, ensure line is square on surface and correct orientation.



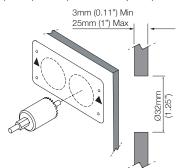
REAR INSTALL ONLY Tighten lock rings onto product until



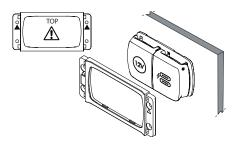
FRONT INSTALL ONLY Apply silicone seal on fixings and pilot holes.



Use drilling template to drill x2 Ø32mm (1 1/4") holes (see tools required).

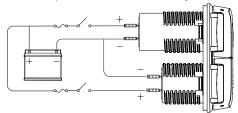


FRONT INSTALL ONLY Push bezel onto the product, make sure

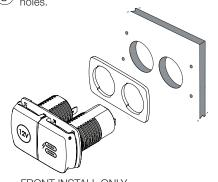


Connect to 12V supply, ensuring a waterproof connection. Fuse and select cable diameter according to input voltage and current for your specific installation.

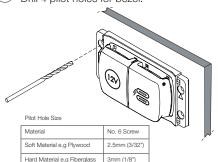
** If using a 24V system a voltage converter is



Feed Barrel through the gasket and holes.



FRONT INSTALL ONLY Drill 4 pilot holes for bezel.



required on the 12V socket only*

UK & International +44 (0)1392531280

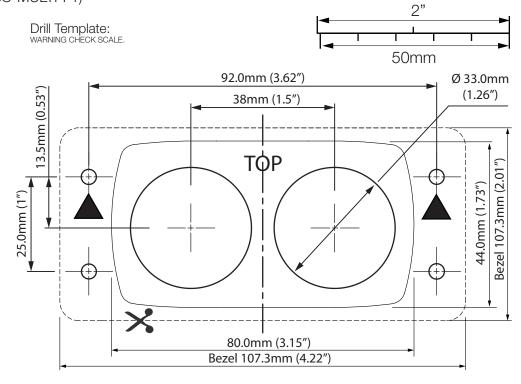
For further installation and warranty information please visit: www.scanstrut.com

USA +1 860 308 1416



Installation Instructions

FLIP PRO MAX-DUAL USB-C & 12V POWER SOCKET (SC-MULTI-F1)



This product is to be connected to a 12V DC or 24V DC battery power source only. The power supply must be switched off before installation.

An appropriate fuse or circuit breaker must be used between the battery / power source and this product. Check for correct polarity of all wiring before switching the power on.

This product may contain high voltages. Do not tamper with the product.

This product is NOT approved for use in hazardous/flammable atmospheres

Do NOT install in a hazardous/flammable atmosphere e.g. engine room.

Before drilling any holes, ensure the area behind the mounting location is clear of wires, fuel and all other hazardous objects

Ensure any holes cut will not significantly weaken the structure of the mounting surface.

If the product needs to be mounted outside, it must be mounted in a location safely above the waterline, where it is not at risk of being submerged.

CAUTION:

The product is specially designed for charging QC and PD compatible devices and 12v plug only.

This product does not contain any user serviceable parts. DO NOT attempt to repair or modify the product in any way

When used in high ambient temperature or

in direct sunlight, the product may turn off temporarily, this

is a safety feature of the electronics

The IP protection rating is only valid if the installation is carried out correctly according to the instructions and on a perfectly flat, smooth and non-porous surface.

When choosing a mounting location, avoid areas exposed to heat radiation devices and areas with poor ventilation

Professional electrician installation recommended. see Technical Information for power requirements.

To achieve max power output, the specified voltage must be at the charger. Battery performance and voltage drop needs to be considered for installation.

ENVIRONMENTAL PROTECTION:

Waste electrical products should not be disposed of with household waste. Please recycle where facilities exist. Check with your Local Authority or retailer for recycling advice.

IMPORTANT:

Scanstrut Ltd & Inc. accepts no responsibility for any injuries or other damages arising from the use of their products in any circumstances.

A 2 year, non-transferrable warranty covers this Scanstrut product only and not any devices that are charged by it. No warranty is given for users devices and users expose their devices to hazards. known or unknown, at their own risk.

Certification.



FCC WARNING

This device complies with part 15 of the FCC Rules. Operation is subject to the following two conditions:(1) This device may not cause harmful interference, and (2) this device must accept any interference received, including interference that may cause undesired operation.

Any Changes or modifications not expressly approved by the party responsible for compliance could void the user's authority to operate the equipment.

This equipment has been tested and found to comply with the limits for a Class B digital device, pursuant to part 15 of the FCC Rules. These limits are designed to provide reasonable protection against harmful interference in a residential installation. This equipment generates uses and can radiate radio frequency energy and, if not installed and used in accordance with the instructions, may cause harmful interference to radio communications. However, there is no guarantee that interference will not occur in a particular installation. If this equipment does cause harmful interference to radio or television reception, which can be determined by turning the equipment off and on, the user is encouraged to try to correct the interference by one or more of the following measures:

- Reorient or relocate the receiving antenna.
- Increase the separation between the equipment and receiver.
- Connect the equipment into an outlet on a circuit different from that to which the receiver is connected.
- Consult the dealer or an experienced radio/TV technician for help.

FCC RF exposure statement:

The equipment complies with FCC radiation exposure limits set forth for an uncontrolled environment. During the operation of device a distance of 15 cm surrounding the device and 20 cm above the top surface of the device must be respected.

Scanstrut Ltd, declares the product

'Flin Pro Max' SKU: SC-MUI TI-F1 is in compliance with EMC CF-BED Directive (2014/30/FU) & The CF certificate of EN55032, EN55035, EN61000 conformity can be found at www.scanstrut.com/uk/compliance

UK & International +44 (0)1392531280

For further installation and warranty information please visit: www.scanstrut.com

USA +1 860 308 1416

