Technical Information

Charge/Storage pocket

Max phone size: 176mm (6.92") x 92mm (3.62")

(Including case)

Wireless charger SC-CW-01E

Input voltage range: 10-30V DC (12/24V system)

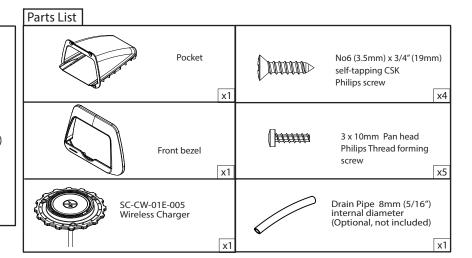
Input current max: 1.5A

Output power: 5W (5V, 1A)

Standby current draw: < 0.03W

Certifications: Qi, CE, FCC, ROHS

Waterproof rating: IPX6 front and back











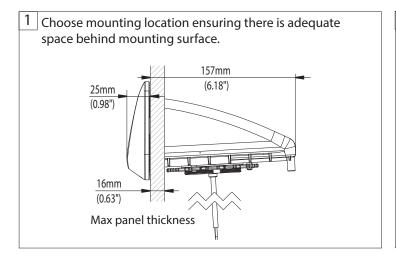
Drill bits 5mm (3/16") 2.5mm (3/32") 3mm (1/8")

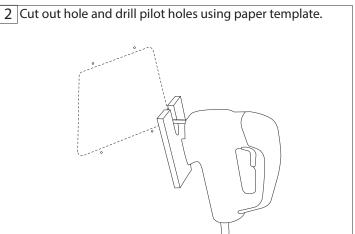






READ THE IMPORTANT SAFETY INFORMATION LEAFLET BEFORE INSTALLING





pan head Philips thread forming screws provided.

Caution
Do not over tighten.

3 Install wireless charger SC-CW-01E using x3 3mm x 10mm

